

Introducing a Smart New Look for the Caséta Family

Lutron's most popular dimmer is now smart!



Intuitive Design Offers Simplicity, Style, and Control

- Diva and Claro smart controls provide a designer-style option for Caséta systems, and they coordinate with existing paddle switches
- Easy to install with wired and wireless 3-way options

The Caséta Advantage - Comfort, Control, and Peace of Mind

- Customized schedules allow customers to always come back to a well-lit home
- · Personalized scene control to set the mood for any occasion
- Multiple points of control from virtually anywhere-remote, app, switch, or voice

Most connected-works with more smart home devices than any other smart lighting control brand





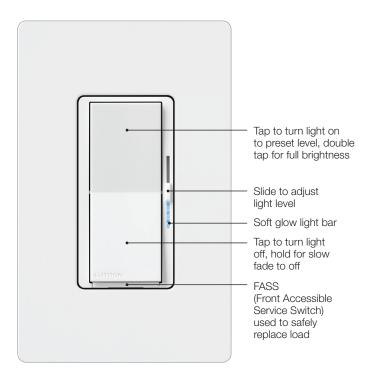








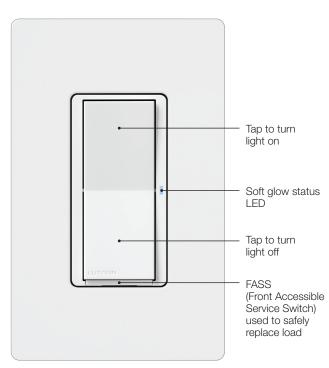
Diva Smart Dimmer



Diva Smart Dimmer

- Easy, precise dimming with soft-glow light bar
- Works with existing wiring (no neutral required)
- Flexible, 3-way/multi-location control capability with wired and wireless options

Claro Smart Switch

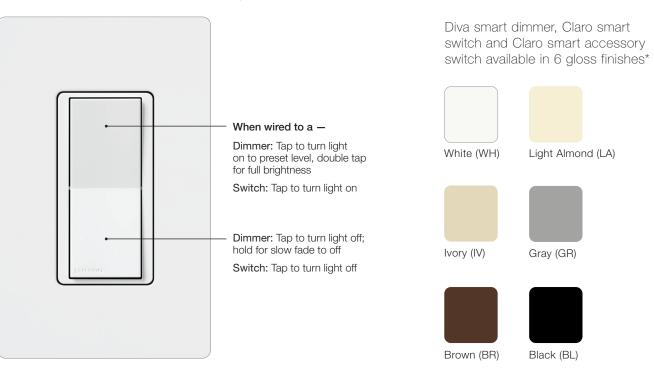


Claro Smart Switch

- Provides on/off control of lights or fans
- Neutral wire required
- Flexible, 3-way/multi-location control capability with wired and wireless options

Unlock smart capabilities Diva smart dimmer starter kit includes the smart hub, Diva smart dimmer, Pico remote, faceplate, and mount DVRF-BDG-1D \$168 USD \$211 CAD

Claro Smart Accessory Switch



Claro Smart Accessory Switch

- Wired solution for 3-way/multi-location control
- For multi-location switching, use up to 10 accessory switches with one Diva smart dimmer or Claro smart switch
- Works only with Diva smart dimmer and Claro smart switch (does not work independently)

Product	Model number	List price	Load ratings	Control type
Diva smart dimmer	DVRF-6L-XX*	\$88.00 USD \$110.00 CAD	LED 150W Inc/Hal 600W	Single pole 3-way with mechanical switch Multi-location with Claro smart accessory switch (DVRF-AS-XX) or Pico remote
Claro smart switch	DVRF-5NS-XX*	\$88.00 USD \$110.00 CAD	LED 5A Inc/Hal/ELV 600W Fan 3A	Single pole 3-way with mechanical switch Multi-location with Claro smart accessory switch (DVRF-AS-XX) or Pico remote
Claro smart accessory switch	DVRF-AS-XX*	\$40.00 USD \$51.00 CAD	N/A	3-way/multi-location when used with Claro smart dimmer (DVRF-6L) or Claro smart switch (DVRF-5NS)

^{*}XX denotes color suffix





Save Time and Money

Wireless solution - Use the Pico remote to add a second location almost anywhere

Do you want to give your customers a second switch where one doesn't exist. Use a wireless solution and skip cutting the wall and pulling wires! Wireless is a simple and easy way to add a switch to a stairway, hallway, or wherever your customer needs one.



Mount a Pico remote for wireless 3-way control in just 3 steps:

Step 1



Replace existing switch with the wired smart dimmer.

Step 2



Connect the wireless Pico smart remote to the wired smart dimmer.

Pico remote sold separately.

Step 3



Mount the Pico smart remote and wallplate to the wall-it will look and work just like a dimmer. (see page 3 for wired 3-way/ multi-location control)

